





CorePro LEDtube 1200mm 15.5W 840 T8

Philips CorePro LEDtubes are the quick and easy way to replace T8 fluorescent or other LED tubes with a fast pack back time. Not only does the Core range of LEDtubes require a low initial investment, but LED energy efficiency also delivers instant savings that you can bank on over a long and reliable lifetime. Plus, with the same lamp size and light distribution as fluorescent alternatives, you'll never know the difference. There are two ways to install these LED tubes: Rewire your existing fluorescent-based luminaires so the CorePro LEDtubes work directly on the Mains. Or simply change the fluorescent starter to an LED starter that can be used with your Electromagnetic ballasts.

Warnings and Safety

- NOTE: The overall energy efficiency and light distribution of any installation that uses these lamps will be determined by the design of the installation.
- Installation must be done according to the installation diagrams provided with the lamp or available online. Installation must be done by a certified professional.

Product data

General Information			
Cap-Base	G13		
Nominal lifetime	50,000 hour(s)		
Switching Cycle	200,000		
Lighting Technology	LED		
Flux measurement reference	Sphere		
Light Technical			
Color Code	840 [CCT of 4000K]		
Beam Angle (Nom)	240 degree(s)		

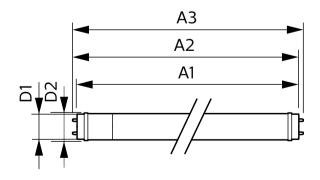
Luminous Flux	1,800 lm
Color Designation	Cool White (CW)
Correlated Color Temperature (Nom)	4000 K
Luminous Efficacy (rated) (Nom)	116 lm/W
Color Consistency	<6
Color rendering index (CRI)	80
LLMF At End Of Nominal Lifetime (Nom)	70 %
Photobiological safety according to EN 62471	RG0

Datasheet, 2025, March 17 data subject to change

0		
Operating and Electrical		
Line Frequency	50 to 60 Hz	
Input Frequency	50 to 60 Hz	
Power Consumption	15.5 W	
Lamp Current (Nom)	84 mA	
Starting Time (Nom)	0.5 s	
Warm-up time to 60% light	0.5 s	
Power Factor (Fraction)	0.9	
Voltage (Nom)	220-240 V	
Ballast Compatibility	EM/Mains	
LED alternative to fluorescent lamp power	36 W	
Inrush current at mains	5.08	
Max. lamp no. on MCB B type 10A - Mains	91	
Max. lamp no. on MCB B type 10A – EM ballast	91	
without Compensation Capacitor.		
Max. lamp no. on MCB B type 10A – EM ballast	24	
with Compensation Capacitor.		
Max. lamp no. on MCB B type 16A - Mains	145	
Max. lamp no. on MCB B type 16A – EM ballast	145	
without Compensation Capacitor.		
Max. lamp no. on MCB B type 16A – EM ballast	38	
with Compensation Capacitor.		
Temperature		
T-Case Maximum (Nom)	60 ℃	
Controls and Dimming		
Dimmable	No	
Mechanical and Housing		
Bulb Finish	Frosted	
Bulb Material	Glass	
Product Length	1,200 mm	
Bulb Shape	T8	


Net Weight (Piece)	0.220 kg			
Approval and Application				
Energy Efficiency Class	E			
Energy Saving Product	Yes			
Approval Marks	RoHS compliance CE marking			
	KEMA Keur certificate			
Energy Consumption kWh/1000 h	16 kWh			
EPREL Registration Number	1827702			
CE mark	Yes			
EU RoHS compliant	Yes			
Flickering value (PstLM) - Flickering value as per	1			
EN 61000-3-3				
Stroboscopic effect visibility measure (SVM)	0.4			
Ambient temperature range	-20 to +45 °C			
Application Conditions				
can it be used in closed luminaires	Yes			
Product Data				
Order product name	CorePro LEDtube 1200mm 15.5W			
	840 T8			
Full product name	CorePro LEDtube 1200mm 15.5W			
	840 T8			
Full product code	871951444807000			
Order code	929003519702			
Material Nr. (12NC)	929003519702			
Numerator - Quantity Per Pack	1			
EAN/UPC - Product/Case	8719514448070			
Numerator - Packs per outer box	20			
EAN/UPC - Case	8719514448087			

Dimensional drawing



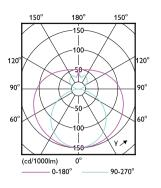
Product	D1	D2	A1	A2	А3
CorePro LEDtube 1200mm 15.5W 840	25.7 mm	28 mm	1,198 mm	1,205 mm	1,212 mm
TQ					

Photometric data

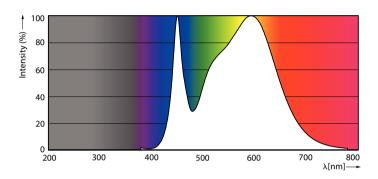


Calculus Photometrics 4.5 Philips Lighting B.V. Page:

General uniform lighting - CorePro LEDtube 1200mm 15.5W 840 T8

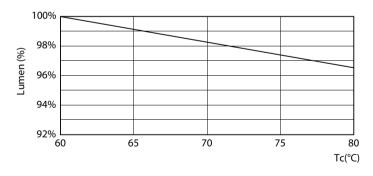


Light Distribution Diagram - CorePro LEDtube 1200mm 15.5W 840 T8

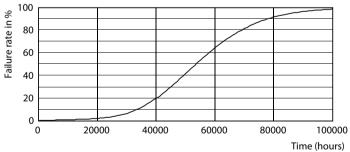


Spectral Power Distribution Colour - CorePro LEDtube 1200mm 15.5W 840 T8

Lifetime

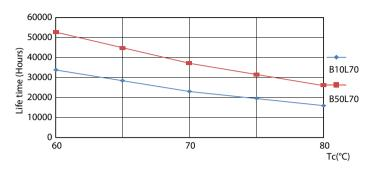


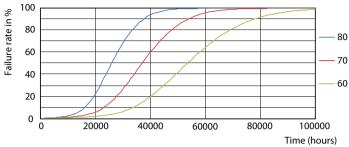
Lumen Maintenance Diagram - CorePro LEDtube 1200mm 15.5W 840 T8



Life Expectancy Diagram

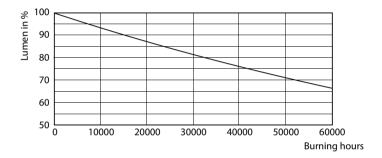
Lifetime





LifetimeVsTc





Lumen Maintenance Diagram - CorePro LEDtube 1200mm 15.5W 840 T8



© 2025 Signify Holding All rights reserved. Signify does not give any representation or warranty as to the accuracy or completeness of the information included herein and shall not be liable for any action in reliance thereon. The information presented in this document is not intended as any commercial offer and does not form part of any quotation or contract, unless otherwise agreed by Signify. Philips and the Philips Shield Emblem are registered trademarks of Koninklijke Philips N.V.