

CorePro GLASS LED candles and lusters



CorePro LEDCandleND4.3-40W E14 840B35CLG

Featuring a classic heritage design, these filament LED candle combines the familiar shapes of classic incandescent bulbs with the benefits of long-lasting LED technology. The LED candle bulb, a very easy choice for people who are looking for a retrofit LED replacement, the LED candle provides 90% energy savings compared with conventional lamps. CorePro Glass LED bulbs provide excellent quality of light for stairway lighting. The LED candle bulb offers a lifetime of 15,000 hours to reduce maintenance costs.

Product data

General Information	
Cap-Base	E14
Nominal lifetime	15,000 hour(s)
Switching Cycle	20,000
Lighting Technology	LED
Flux measurement reference	Sphere
Light Technical	
Color Code	840 [CCT of 4000K]
Luminous Flux	470 lm
Color Designation	Cool White (CW)
Correlated Color Temperature (Nom)	4000 K
Luminous Efficacy (rated) (Nom)	109.00 lm/W
Color Consistency	<6
Color rendering index (CRI)	80
LLMF At End Of Nominal Lifetime (Nom)	70 %
Photobiological safety according to EN 62471	RG1

Operating and Electrical	
Line Frequency	50 to 60 Hz
Input Frequency	50 to 60 Hz
Power Consumption	4.3 W
Lamp Current (Nom)	40 mA
Wattage Equivalent	40 W
Starting Time (Nom)	0.5 s
Warm-up time to 60% light	0.5 s
Power Factor (Fraction)	0.48
Voltage (Nom)	220-240 V
Temperature	
T-Case Maximum (Nom)	55 ℃
Controls and Dimming	
Dimmable	No

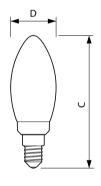
Datasheet, 2025, March 17 data subject to change

CorePro GLASS LED candles and lusters

Mechanical and Housing	
Bulb Finish	Clear
Bulb Shape	B35
Net Weight (Piece)	0.012 kg
Approval and Application	
Energy Efficiency Class	F
Energy Consumption kWh/1000 h	5 kWh
EPREL Registration Number	387417
CE mark	Yes
EU RoHS compliant	Yes
EyeComfort	Yes
Flickering value (PstLM) - Flickering value as	1
per EN 61000-3-3	
Stroboscopic effect visibility measure (SVM)	0.4
Application Conditions	·
can it be used in closed luminaires	No

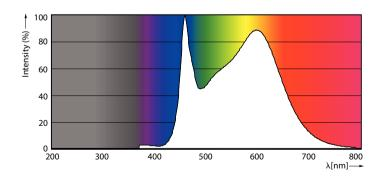
CorePro LEDCandleND4.3-40W E14
840B35CLG
CorePro LEDCandleND4.3-40W E14
840B35CLG
871951434740300
929002024392
929002024392
1
8719514347403
10
8719514347410


Dimensional drawing



Product	D	С
CorePro LEDCandleND4.3-40W E14 840B35CLG	35 mm	97 mm

Photometric data



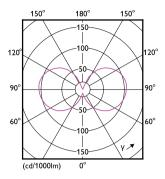


Spectral Power Distribution Colour - CorePro LEDCandleND4.3-40W E14 840B35CLG

Accent Lighting Spots - CorePro LEDCandleND4.3-40W E14 840B35CLG

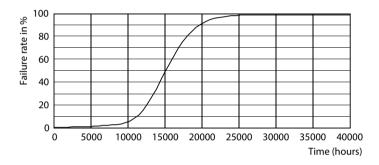
CorePro GLASS LED candles and lusters

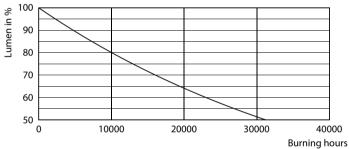
Photometric data



Light Distribution Diagram - CorePro LEDCandleND4.3-40W E14 840B35CLG

Lifetime





Candle B35 4.3-40W 470lm4000K E14NDClear

Lumen Maintenance Diagram - CorePro LEDCandleND4.3-40W E14 840B35CLG



© 2025 Signify Holding All rights reserved. Signify does not give any representation or warranty as to the accuracy or completeness of the information included herein and shall not be liable for any action in reliance thereon. The information presented in this document is not intended as any commercial offer and does not form part of any quotation or contract, unless otherwise agreed by Signify. Philips and the Philips Shield Emblem are registered trademarks of Koninklijke Philips N.V.